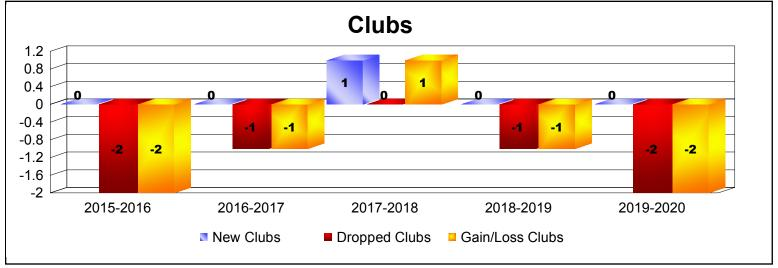
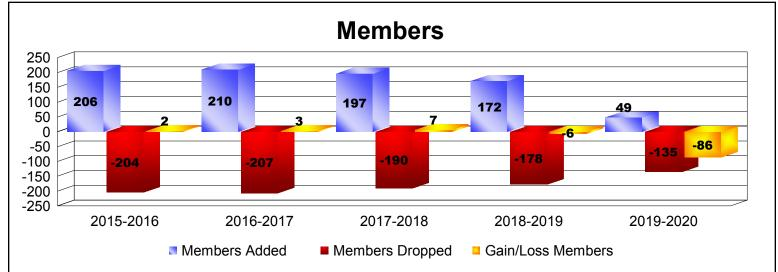
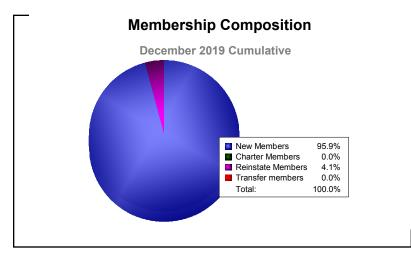
District LD 9

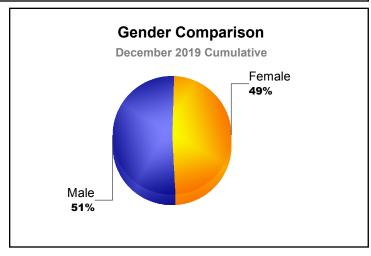
As of December 2019 Cumulative

Year	New Clubs	Dropped Clubs	Gain/ Loss Clubs	New Members	Charter Members	Reinstate Members	Transfer Members	Total Member Added	Total Members Dropped	Gain/ Loss Members
2015-2016	0	-2	-2	178	4	17	7	206	-204	2
2016-2017	0	-1	-1	204	1	3	2	210	-207	3
2017-2018	1	0	1	157	28	6	6	197	-190	7
2018-2019	0	-1	-1	165	1	2	4	172	-178	-6
2019-2020	0	-2	-2	47	0	2	0	49	-135	-86
Average	0	-1	-1	150	7	6	4	167	-183	-16









MBR0065 Page 1 of 1 1/6/2020 4:32:12AM